

10MQ060N

Technical Data Data Sheet N0017, Rev. A

RoHS 🗭

10MQ060N SCHOTTKY RECTIFIER



Features

- Small foot print, surface moutable
- Low forward voltage drop
- High frequency operation
- Guard ring for enhanced ruggedness and long term reliability
- Terminals finish: Tin Lead-free plated
- This is a Pb Free Device
- All SMC parts are traceable to the wafer lot
- Additional testing can be offered upon request

Applications

- Disk Drives
- Switching power supply
- Redundant power subsystems
- Converters
- Free-Wheeling diodes
- Reverse battery protection
- Battery Charging

Maximum Ratings(limiting values, Tc =25°C unless otherwise specified)

Characteristics	Symbol	Condition	Max.	Units
Peak Repetitive Reverse Voltage Working Peak Reverse Voltage DC Blocking Voltage	V _{RRM} V _{RWM} V _R	-	60	V
Average Forward Current	I _{F(AV)}	50% duty cycle @T _L =105°C, rectangular wave form On PC board 9mm² island	1	A
Peak One Cycle Non-Repetitive Surge Current	I _{FSM}	8.3 ms, half Sine pulse	12	А

Electrical Characteristics:

Characteristics	Symbol	Condition	Тур.	Max.	Units
Forward Voltage Drop*	V _{F1}	@ 1 A, Pulse, T _J = 25 °C	0.57	0.67	V
		@ 1.5 A, Pulse, T _J = 25 °C	0.63	0.71	-
	V _{F2}	@ 1 A, Pulse, T _J = 125 °C	0.51	0.57	V
		@ 1.5 A, Pulse, T _J =125 °C	0.57	0.63	v
Reverse Current*	I _{R1}	$@V_R = Rated V_R, Pulse,$	0.003	0.5	mA
		T _J = 25 °C	0.000	0.5	ША
	I _{R2}	$@V_R = Rated V_R, Pulse,$	1.2	7.5	mA
		T _J = 125 °C	1.2	7.5	ШA
Junction Capacitance	CT	@V _R = 5V, T _C = 25 °C	42	45	PF
		f _{SIG} = 1MHz	42	40	PF

* Pulse width < 300 μs, duty cycle < 2%

• http://www.smc-diodes.com - sales@ smc-diodes.com •

Circuit Diagram





Technical Data Data Sheet N0017, Rev. A

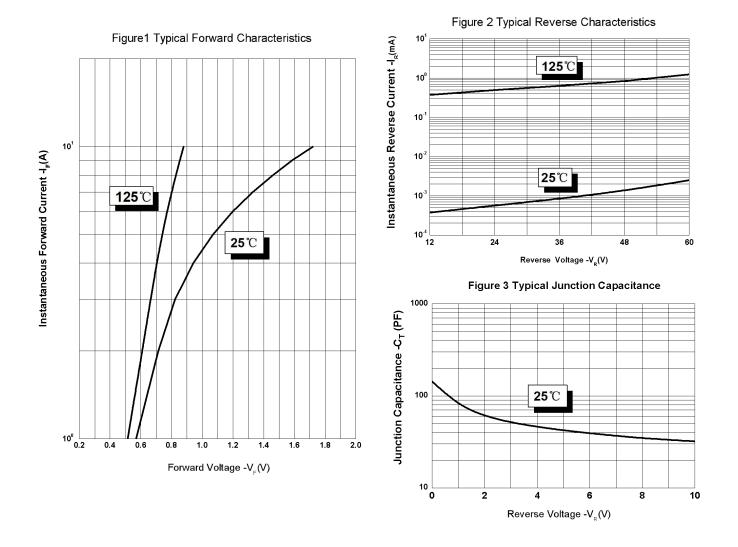


RoHS 🗭

Thermal-Mechanical Specifications:

Characteristics	Symbol	Condition	Specification	Units
Junction Temperature	TJ	-	-55 to +150	°C
Storage Temperature	T _{stg}	-	-55 to +150	°C
Typical Thermal Resistance Junction to Ambient	$R_{ heta JA}$	-	80	°C/W
Approximate Weight	wt	-	0.06	g
Case Style	SMA			

Ratings and Characteristics Curves



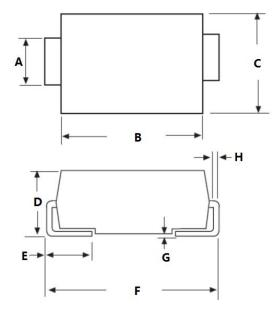


10MQ060N

Technical Data Data Sheet N0017, Rev. A

Mechanical Dimensions SMA





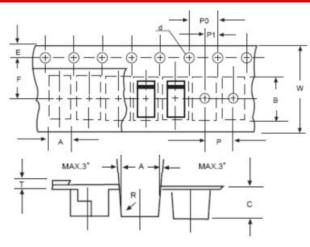
SYMBOL	Millimeters		Inches	
STMIDUL	Min.	Max.	Min.	Max.
А	1.25	1.65	0.049	0.065
В	3.95	4.6	0.156	0.181
С	2.25	2.95	0.089	0.116
D	1.95	2.9	0.077	0.114
E	0.75	1.6	0.03	0.063
F	4.8	5.6	0.189	0.22
G	0.05	0.2	0.002	0.008
Н	0.15	0.41	0.006	0.016

Ordering Information

Device	Package	Shipping
10MQ060N	SMA (Pb-Free)	5000pcs / reel
10MQ060NTR	SMA (Pb-Free)	5000pcs / reel

For information on tape and reel specifications, including part orientation and tape sizes, please refer to our tape and reel packaging specification.

Carrier Tape & Reel Specification SMA



CAALL	
SA1H	
XXXXX	

Marking Diagram

Where XXXXX is YYWWL

s Ā 1 Ĥ

YΥ

L

WW

- = Device Type = Package Type = Forward Current (1A)
- = Reverse Voltage (60V)
- = Year

= Week

= Lot Number

Cautions: Molding resin Epoxy resin UL:94V-0

SYMBOL	Millimeters		
STMBOL	Min.	Max.	
Α	2.97	3.17	
В	5.70	5.90	
С	2.32	2.52	
d	1.40	1.60	
E	1.40	1.60	
F	5.60	5.70	
Р	3.90	4.10	
P0	3.90	4.10	
P1	1.90	2.10	
Т	0.25	0.35	
W	11.80	12.20	

- China Germany Korea Singapore United States
 - http://www.smc-diodes.com sales@ smc-diodes.com •



Technical Data Data Sheet N0017, Rev. A





DISCLAIMER:

1- The information given herein, including the specifications and dimensions, is subject to change without prior notice to improve product characteristics. Before ordering, purchasers are advised to contact the SMC Diode Solutions sales department for the latest version of the datasheet(s).

2- In cases where extremely high reliability is required (such as use in nuclear power control, aerospace and aviation, traffic equipment, medical equipment, and safety equipment), safety should be ensured by using semiconductor devices that feature assured safety or by means of users' fail-safe precautions or other arrangement.

3- In no event shall SMC Diode Solutions be liable for any damages that may result from an accident or any other cause during operation of the user's units according to the datasheet(s). SMC Diode Solution assumes no responsibility for any intellectual property claims or any other problems that may result from applications of information, products or circuits described in the datasheets.
4- In no event shall SMC Diode Solutions be liable for any failure in a semiconductor device or any secondary damage resulting from use at a value exceeding the absolute maximum rating.

5- No license is granted by the datasheet(s) under any patents or other rights of any third party or SMC Diode Solutions.
 6- The datasheet(s) may not be reproduced or duplicated, in any form, in whole or part, without the expressed written permission of SMC Diode Solutions.

7- The products (technologies) described in the datasheet(s) are not to be provided to any party whose purpose in their application will hinder maintenance of international peace and safety nor are they to be applied to that purpose by their direct purchasers or any third party. When exporting these products (technologies), the necessary procedures are to be taken in accordance with related laws and regulations..

• http://www.smc-diodes.com - sales@ smc-diodes.com •